
SA2WEB24



Central unit module



Benefits

- Configurable by software. Home and building automation functions and energy data logging are configurable by software.
- Spread sheets compatible. All data exports are compatible with Excel or other spread sheets.
- Modularity. The system is composed by modules so that each installation can be precisely and easily sized.
- Scalability. The system can be progressively integrated with new modules according to the application needs.
- Fast and easy installation. Completely free topology, no special cable required, no screen or twist. It can go for 2 km and even further with repeaters.
- Remote control. All functions can be remotely controlled while the owner is away and moreover a series of actions can be automatically performed.
- User-friendly. The system is user-friendly and really anyone can easily learn to master it.

De

Description

The SA2WEB24 is a programmable integrated unit specially designed for home and building automation applications.

The controller includes dedicated functions for home automation such as light control (DALI), temperature control, roller blind control, alarm monitoring, energy monitoring, etc....

The SA2WEB24 is as default configured without intelligent in- and output functions to run modules on the smart Dupline bus.

In order to set up the intelligent functions, the SA2WEB24 has to be configured by the Windows based configuration software.

This software is free downloadable from Carlo Gavazzi website.

Applications

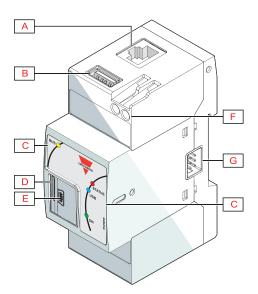
Smart Dupline® is a bus system that offers unique solutions for a wide range of applications in home and building automation, industrial automation, water distribution, energy management, railway systems and many other areas.



Main features

- Micro PC with Web-server
- Linux embedded operating system
- One Ethernet port
- Two multi purpose USB 2.0 ports
- Data logging
- Internal data storage up to 30 years in a 4GB memory

Structure



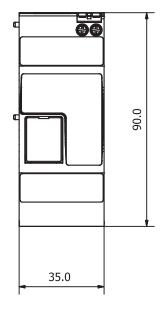
| Element | Component | Function |
|---------|---------------------------------|--|
| Α | Ethernet port | Displaying the web interface and transmitting data to remote systems via wired connection |
| В | USB Port (Host function) | IP address programming |
| С | Information LED | Indicating the following statuses: Local bus connection (BUS) Status (STATUS) USB key (USB) Module power |
| D | Micro SD memory card slot | IP address programming |
| E | Mini-USB port (Device function) | Connecting a PC to view the web interface if there are connection problems via Ethernet port and permitting backup to PC |
| F | Power terminals | Powering the module |
| G | Local bus port | Right side: connecting the SH2MCG24, SH2WBU230N, SH-2DUG24 |

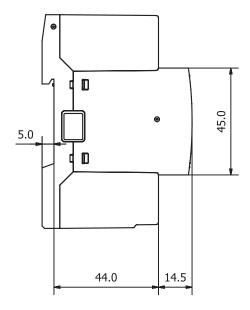


Features

General

| Material | Noryl, self-extinguishing V-0 (UL94) | |
|---------------------|--|--|
| Dimensions | 2-DIN module | |
| Weight | 150 g | |
| Protection grade | Front: IP40; Screw terminals: IP20 | |
| Dielectric strength | 4000 VAC RMS for 1 minute | |
| Rejection (CMRR) | >65 dB, from 45 to 65 Hz | |
| Terminal | 2 screw-type; Section: 1.5 mm² maximum; Torque | |





Environmental

| Operating temperature | -20° to +50°C (-4° to 122°F) |
|---------------------------|--------------------------------|
| Storage temperature | -30° to +70°C (-22° to +158°F) |
| Humidity (non-condensing) | 20 to 90% RH |

Compatibility and conformity

| Electromagnetic compatibility (EMC) - immunity | EN 61000-6-2 |
|---|--------------|
| Electromagnetic compatibility (EMC) - emissions | EN 61000-6-3 |
| Approvals | CE |





Power Supply

| Power Supply | Overvoltage cat. II (IEC 60664-1, par. 4.3.3.2); Rated operational voltage: 15 to 24 VDC ± 20% |
|---------------------------------|---|
| Rated operational power | 5 W |
| Protection for reverse polarity | Yes |
| Connection | A1 (+) and A2 (-) |



Inputs/outputs insulation

| Type of input/output | DC power supply | Ethernet | USB port "H" | USB port "D" |
|----------------------|-----------------|----------|--------------|--------------|
| DC power supply | - | 0.5 kV | 0 kV | 0 kV |
| Ethernet | 0.5 kV | - | 0.5 kV | 0.5 kV |
| USB port "H" | 0 kV | 0.5 kV | - | 0 kV |
| USB port "D" | 0 kV | 0.5 kV | 0 kV | - |

- **0kV**: inputs / outputs are not insulated.
- 0.5kVrms: the insulation is functional type Mounting.

Main hardware characteristics

| Memory | Flash (data): 4 GB RAM 128 MB (internal) File system: external micro SD or USB memory stick only: FAT32 (VFAT). Up to 2 GB in case of micro SD type and from 4 to 16 GB in case of micro SDHC type (removable), industrial type (-25°C to 85° suggested) |
|------------------------|--|
| Communication ports | Ethernet: 1 port, for Internet/LAN connection |
| Auxiliary bus (HS BUS) | Right side: compatible with SH2MCG24, SH2WBU230x and SH2DUG24 units |
| USB ports | 1, "B" device function1, "E" host function |



► HS Bus

| Bus type | RS485 high speed bus |
|-----------------|---|
| Function | Connection to master channel generator module (SH2MCG24, SH2WBU230x and SH2DUG24) |
| Number of slave | Maximum 3: 1 x SH2MCG24 max 1 x SH2WBU230N max 1 x SH2DUG24 max 1 x SH2MCG24 + 1 x SH2WBU230N 1 x SH2MCG24 + 1 x SH2DUG24 1 x SH2DUG24 + 1 x SH2WBU230N 1 x SH2DUG24 + 1 x SH2WBU230N 1 x SH2MCG24 + 1 x SH2WBU230N |
| Connection | By local bus on the right side Note: All the SH2MCG24, SH2WBU230x and SH2DUG24 modules have to be connected on the right side of the SA2WEB24 |



Main functions

| Configuration | The configuration and the programming of SA2WEB24 and all other modules connected to either the same local bus can be carried out using the Sx configuration software. For the installation of the configuration, please refer to the Sx tool software manual. |
|--------------------------------|---|
| Clock | Functions: universal clock and calendar with automatic synchronisation enabling through internet connection. Battery life: 10 years. |
| Event management and messaging | E-mails configuration: setting of recipient addresses and relevant subject, sender address, sender name, SMTP server, username of SMTP server and password of SMTP server. Actions: the user can program according to which events the emails and relevant attachments have to be sent. |
| Logging | Data: the data are accessible and downloadable using Ethernet communication port. Function description: all the variables gathered from both Dupline modules and Modbus modules are stored individually into the internal memory. Stored data type: variables: V, A, W, kWh, temperatures, light levels, wind speed, humidity, in general all the analogue values collected from the smart Dupline modules. Storage interval: selectable from 1 minute to 24 hours. Sampling management: the sample stored within the selected time interval results from the continuous average calculation of the measured values. The average is calculated with an interval within two following measurements of approx. 2s. Storage duration: before overwriting: depending on the storage interval. Number of variables: see "Stored set of variables." Data format: variables, date (dd:mm:yy) and time (hh:mm:ss). Events: the data are accessible and downloadable using Ethernet communication port: see "Memory Management" table. Function description: all the events gathered from the smart Dupline functions can be stored individually into the internal memory. Number of events: till memory is full. Data reset: the reset can be carried out through the proper command in the Sx tool. Data format: event, date (dd:mm:yy) and time (hh:mm:ss). |
| Memory | Total available memory for database and events: 1.8 GB. Yearly grouped data: 6.0Mb. Single row: 150 bytes. Notes: When the 1.8 GB limit is reached, the 5% of the oldest data are deleted to provide the space for new data. The memory used data are relevant to the internal memory only. |

Carlo Gavazzi Controls S.p.A. 5 13/10/2017 SA2WEB24 DS ENG



Ports

Ethernet

| Rated inputs | HTTP |
|------------------|--|
| IP configuration | Static IP/Netmask/Default gateway, DHCP |
| DNS | Primary and secondary DNS as a static or dynamic management (using DHCP server if configured). |
| WEB server | Port: 80; N. of connections: 3 |
| TOOL | N. of connections: 1 |
| MODBUS TCP/IP | N. of connections: 5 |
| Connections | RJ45 10/100 BaseTX; Max. distance: 100m |
| Insulation | See "Insulation between inputs and outputs" table |



USB

| Туре | High speed 2.0 |
|----------------------------|---|
| Connections | "A" type as "Host" function on the top of the housing. "Mini A" type as "Device" function on the front of the housing protected by front cover. |
| Host function (USB) | Available on the "B" USB port only. |
| Device function (mini USB) | Available on the "E" USB port only, can be connected to a PC to perform the following functions: service port for firmware upgrading. Note: both USB and mini USB ports are working in parallel, so relevant port functions can work simultaneously. |
| Working type | Hot swap |
| Communication speed | 60MB/s (480Mbits/s) |



Micro SD slot

| Туре | Industrial (from -25 to +85 °C / -13 to + 185 °F) |
|----------|---|
| Canacity | SD: up to 2 GB SDHC: 4–16 GB |
| Function | IP address programming |



Mini-USB

| Туре | High speed USB 2.0 - mini |
|------------------|---|
| Mode | Hot swap |
| Speed | 60 MB/s |
| Function | Accessing the web interface without Ethernet connection* Configuring the system, updating firmware, and downloading measured data and events |
| Condition of use | Can be used in parallel with USB port. |

Note*: this requires a specific driver be installed in the PC. The driver is downloadable from Carlo Gavazzi website.



Communication protocols



Introduction

The SA2WEB module collects data from the field, it processes collected data and communicates to remote systems. Different TCP/IP based communication protocols can be used. All protocols are supported by wired and wireless connection and managed on both local network (LAN) and remote one (WAN).



Protocol overview

| Protocol | Туре | Transmission mode from SA2WEB | Data |
|--------------------|----------|-------------------------------|------|
| HTTP (web browser) | Standard | Pull | All |
| Modbus TCP/IP | Standard | Pull | All |



Inbound TCP/IP communication

| TCP/IP port number | TCP/IP port description | Purpose |
|--------------------|-------------------------|--|
| 80/443 | HTTP/HTTPS | Access to the internal web-server |
| 52325 | ISSH | Remote service (reserved to support personnel) |



Outbound TCP/IP communication

| TCP/IP port number | TCP/IP port description | Purpose |
|--------------------|-------------------------|------------------------------|
| 23 | DNS | Domain name resolution |
| 37 | NTP | Network time services access |
| 25 (selectable) | SMTP | Email message dispatching |



Modbus TCP communication

| TCP/IP port number | TCP/IP port description | Purpose |
|--------------------|-------------------------|--------------------------------|
| 502 (selectable) | Modbus (TCP) | Modbus TCP data communication: |
| 502 (Selectable) | Wodbus (TCF) | both master and slave |



Connection to the configuration tool

| TCP/IP port number | Purpose | |
|----------------------------------|---|--|
| | Connection to the configuration software | |
| 10000/10001/10002/80/48007/52325 | First connection: the SA2WEB is by default programmed as DHCP client. | |
| | It has, anyway, a fixed secondary IP address: 192.168.253.254 | |



Connection Diagrams

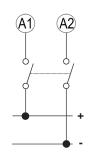


Fig. 1 Power supply

References



Further reading

| Information | Document | Where to find it |
|-------------------------------------|-----------------|--|
| SA2WEB installation guide | System manual | www.productselection.net/MANUALS/UK/system_manual.pdf |
| SA2WEB software manual | SA tool manual | www.productselection.net/MANUALS/UK/sa_tool_manual.pdf |
| SA2WEB wireless installation manual | Wireless manual | http://www.productselection.net/MANUALS/UK/wireless_manual.pdf |



Order code



SA2WEB24



CARLO GAVAZZI compatible components

| Purpose | Component name/code | Notes |
|---------------|--------------------------------|-------|
| Controller | SA2WEB24 | |
| Bus generator | SH2WBU230N, SH2MCG24, SH2DUG24 | |



COPYRIGHT ©2015 Content subject to change. Download the PDF: www.productselection.net