Proximity Sensors Capacitive Thermoplastic Polyester Housing Types CA30CAN/CAF.....



Product Description

The CA30CA.. capacitive proximity switches feature an improved 4^{TH} generation *TRI-PLESHIELD*TM technology. Furthermore, these sensors feature increased immunity to electromagnetic interference (EMI), especially to frequency drives. Not only does 4TH generation *TRIPLESH*-IELD[™] feature an increased EMI, but it also increases the immunity to humidity and dust. The implementation of stability indication eases the setup procedure, as both Stable ON and Stable OFF positions are indicated by

the green and yellow LEDs. The sensing distance is increased by 20 – 25 % allowing room for additional stable detection.

The dust alarm function gives an early warning that the sensing surroundings have to be cleaned.

The temperature alarm function raises an alarm if the sensing surface goes beyond 60 degree Celsius.

The sensor housing is featuring IP69K as well as approval by ECOLAB for cleaning and disinfection agents.

- 4TH Generation TRIPLESHIELD[™]
- Adjustable sensing distance: 2 20 mm flush or 4-30 mm non-flush
- Protection: short-circuit, transients and reverse polarity

CARLO GAVAZZI

CA30CAN25NAM1

- Dust and humidity compensation
- Dust or temperature alarm output
- Rated operational voltage: 10-40 VDC
- Output: DC 200 mA, NPN or PNP
- Standard Output: NO and NC
- LED indications for power-supply, output and stability
- IP67, IP68, IP69K, Nema 1, 2, 4, 4X, 5, 6, 6P, 12
 Cable and M12 connector versions available



Ordering Key

Capacitive proximity switch ______ Housing diameter (mm) ______ Housing material ______ Housing length ______ Detection principle ______ Rated operating dist. (mm) ______ Output type ______ Output configuration ______ Connection type ______

Type Selection

Housing diameter	Sensor type	Output type	Output function	Connection	Rated operating distance (S _n)	Ordering no. Standard	Ordering no. Dust alarm	Ordering no. Temperature alarm
M 30	Flush	NPN	NO+NC	Cable	0 - 16 mm	CA30CAF16NA		
M 30	Flush	NPN	NO+NC	M12 Plug	0 - 16 mm	CA30CAF16NAM1		
M 30	Flush	PNP	NO+NC	Cable	0 - 16 mm	CA30CAF16PA		
M 30	Flush	PNP	NO+NC	M12 Plug	0 - 16 mm	CA30CAF16PAM1		
M 30	Flush	PNP	NO	Cable	0 - 16 mm		CA30CAF16P0DU ¹⁾	CA30CAF16P0TA ¹⁾
M 30	Flush	PNP	NC	Cable	0 - 16 mm		CA30CAF16PCDU ¹⁾	CA30CAF16PCTA ¹⁾
M 30	Flush	PNP	NC	M12 Plug	0 - 16 mm		CA30CAF16PCM1DU ²⁾	
M 30	Non-Flush	NPN	NO+NC	Cable	0 - 25 mm	CA30CAN25NA		
M 30	Non-Flush	NPN	NO+NC	M12 Plug	0 - 25 mm	CA30CAN25NAM1		
M 30	Non-Flush	PNP	NO+NC	Cable	0 - 25 mm	CA30CAN25PA		
M 30	Non-Flush	PNP	NO+NC	M12 Plug	0 - 25 mm	CA30CAN25PAM1		
M 30	Non-Flush	PNP	NO	Cable	0 - 25 mm		CA30CAN25P0DU ³⁾	CA30CAN25POTA ³⁾
M 30	Non-Flush	PNP	NC	Cable	0 - 25 mm		CA30CAN25PCDU ³⁾	CA30CAN25PCTA ³⁾

¹⁾ Replaced by CA30CAF16BPA2IO

²⁾ Replaced by CA30CAF16BPM1I0

³⁾ Replaced by CA30CAN25BPA2IO

Specifications EN 60947-5-2

Rated operating distance (S_n) Non-flush mounted sensor

0 - 25 mm (factory setting 25 mm), (ref. target 75x75 mm ST37, 1 mm thick, grounded) Flush mounted sensor

0 - 16 mm (factory setting 16 mm - non-flush mounted) (ref. target 48x48 mm ST37, 1 mm thick, grounded)

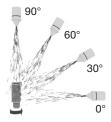


Specifications (cont.) EN 60947-5-2

Sensitivity control Electrical adjustment	Adjustable by potentiometer 11 turns		
Mechanical adjustment	16 turns		
Adjustable distance			
Flush types	2 to 20 mm 4 to 30 mm		
Non-flush types			
Effective operating dist. (Sr)	$0.9 \times S_n \le S_r \le 1.1 \times S_n$		
Usable operating dist. (S _u) Repeat accuracy (R)	$\begin{array}{c} 0.85 \; x \; S_r \leq S_u \leq 1.15 \; x \; S_r \\ \leq 5\% \end{array}$		
Hysteresis (H)	3 - 20%		
Rated operational volt. (U_B)	10 to 40 VDC (ripple incl.)		
Ripple	≤ 10%		
Output function	NPN or PNP		
Output switching function	N.O. and N.C.		
Rated operational current (I _e)	≤ 200 mA (continuous)		
Capacitive load	100 nF		
No-load supply current (I _o)	≤ 12 mA		
Voltage drop (U _d)	≤ 2.0 VDC @ 200 mA DC		
Minimum operational			
current (I _m)	≥ 0.5 mA		
OFF state current (I _r)	≤ 100 μA		
Protection	Short-circuit, reverse polarity, transients		
Frequency of operating cycles (f)	50 Hz		
Response time OFF-ON (t _{on})	≤ 10 ms		
Response time ON-OFF (t _{off})	≤ 10 ms		
Power ON delay (t _v)	≤ 200 ms		
Indication Target detected Power and detection stability	LED, yellow LED, green		
Environment			
Installation category	III (IEC 60664, 60664A; 60947-1)		
Degree of pollution	3 (IEC 60664, 60664A; (1) 60947-1)		
Degree of protection	IP 67, IP 68/60 min., IP69K* (IEC 60529; 60943-1)		
NEMA type	1, 2, 4, 4X, 5, 6, 6P, 12		
Operating temperature	-30 to +85°C (-22 to +185°F)		
Max. temperature on sensing face Storage temperature	120°C (248°F) -40 to +85°C (-40 to +185°F)		
Rated insulation voltage	1 kVAC (rms)		
	IEC protection class III		
Tightening torque	≤ 7.5 Nm		

PVC,
Ø5.2 x 2 m, 4 x 0.34 mm ²
Oil proof, grey
M12 x 1 - 4 pin
60°C ± 5°C
16 sec @ T _{EXC} = 800°C
390 sec @ T _{EXC} = 80°C
> 40 kV
> 40 kV
41.57
±4kV
$> 2kV$ (with 500 Ω)
> 2kV (with 500 Ω)
> 20 Vrms
> 60 A/m, 75.9 µ tesla
> 600 A/m, 759 µ tesla
> 20 V/m
30 G / 11ms, 3 pos, 3 neg
per axis
twice from 1 m
100 times from 0.5 m
10 to 150 Hz, 1 mm / 15 G
PBT, grey,
30% glass reinforced
PA12, black
PA12, black
Nylon
190 g
106 g
cULus (UL508), ECOLAB
Yes
829 years @ 40°C (+104°F)

* The IP69K test according to DIN 40050-9 for high-pressure, high-temperature wash-down applications. The sensor must not only be dust tight (IP6X), but also able to withstand high-pressure and steam cleaning. The sensor is exposed to high-pressure water from a spray nozzle that is fed with 80°C water at 8'000–10'000 KPa (80–100bar) and a flow rate of 14–6L/min. The nozzle is held 100–150 mm from the sensor at angles of 0°, 30°, 60° and 90° for 30s each. The test device sits on a turntable that rotates with a speed of 5 times per minute. The sensor must not suffer any damaging effects from the high pressure water in appearance and function.



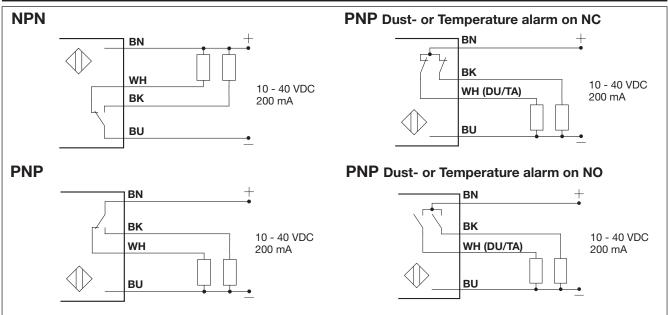


Adjustment Guide

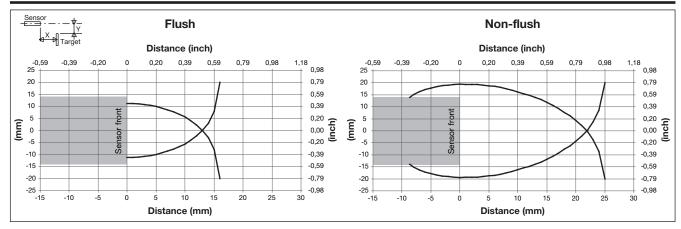
The environments in which capacitive sensors are installed can often be unstable as regards temperature, humidity, object distance and industrial (noise) interference. This is why Carlo Gavazzi offers, as a standard feature in all TRIPLESH-IELD™ capacitive sensors, a user-friendly sensitivity adjustment instead of a fixed sensing range. Likewise, these sensors provide an extended sensing range to accommodate mechanically demanding areas and temperature stability to ensure high immunity to electromagnetic interference (EMI) and a minimum need for adjusting sensitivity if the temperature varies. Note:

The sensors are factory set (default) to nominal sensing range S_n .

Wiring Diagram

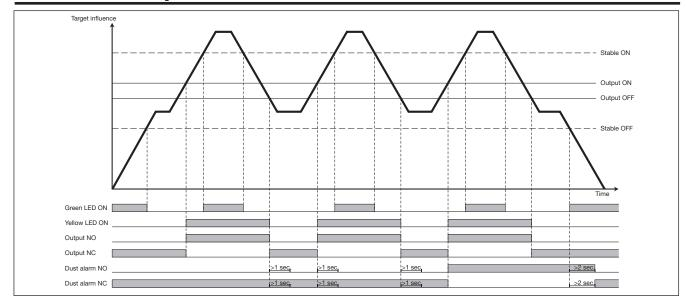


Detection Diagram

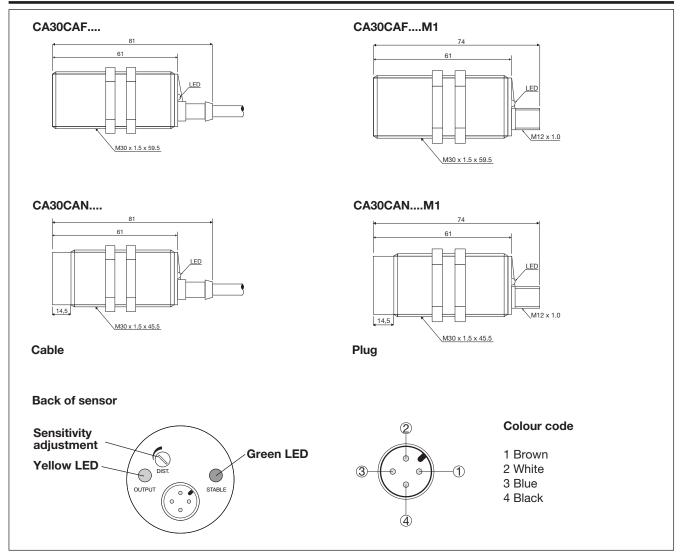




Detection Stability Indication



Dimensions



CARLO GAVAZZI

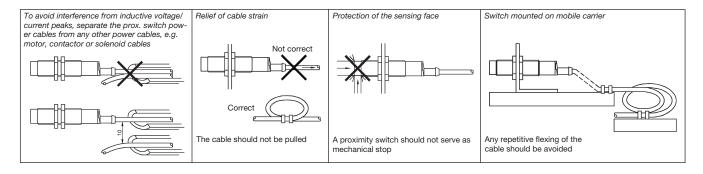
Installation Hints

- Capacitive sensors have a unique ability to detect almost any material in liquid or solid form. Capacitive sensors are able to detect metallic as well as non-metallic objects. However, their traditional use is for non-metallic materials such as:
- Plastics Industry Resins, regrinds or moulded products.
- Chemical Industry Cleansers, fertilizers, liquid soaps, corrosives and petrochemicals.
- Wood Industry Saw dust, paper products, door and window frames.
- Ceramics & Glass
 Industry
 Raw materials, clay or

finished products, bottles.

 Packaging Industry Package inspection for level or contents, dry goods, fruits and vegetables, dairy products.

Materials are detected due to their dielectric constant. The bigger the size of an object, the higher the density of material, the better or easier it is to detect the object. The nominal sensing distance for a capacitive sensor is referred to a grounded metal plate (ST37). For additional information regarding dielectric ratings of materials please refer to Technical Information.



Delivery Contents

- Capacitive switch: CA30CAN/CAF......
- User manual
- 2 x M30 fingernuts
- Screwdriver
- Packaging: Cardboard box

Accessories

- Connector type CONB14NF-... -series.
- Mounting Brackets AMB30-S.. (straight), AMB30-A.. (angled)